# **Redhedge UCITS ICAV** Relative Value UCITS Fund Class A EUR

Weekly Newsletter - Week ending November 14th, 2023 For professional investors only. Not directed at retail investors

Performance		Source	ce: Internal data	
NAV	103.44	1 Month	0.000/	
Week	-0.25%	Return (rolling)	0.00%	
Current	-0.44%	1 Year Return (rolling)  Max Drawdown (Daily)  -0.30%		
Month	-0.44%	max Brandonn	-0.30%	
YTD	1.38%	(Daily)	0.3070	
Inception	3.44%	Positive Mths Since Incept.	20	
Annualized		Negative Mths Since Incept	13	
Rtrn Since Inc.	1.25%			

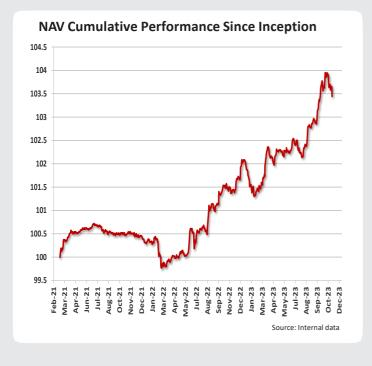
#### **Fund overview**

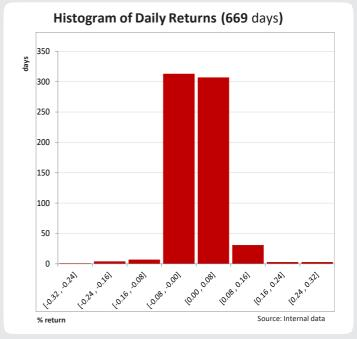
The fund's strategy is founded on the fact that, in credit markets, short term price volatility can temporarily lead to relative mispricing of bonds. Our model enables us to incorporate long term dislocations into a traditional yield curve approach. These structural factors are a persistent characteristic of a bond that can throw-off a more naive RV strategy. The distinction between short-term and long-lasting price influences is critical for a successful RV strategy. Our sector specialists identify the reasoning behind price mis-allignements and search for those likely to correct in the short/medium term. Using a long/short approach, we aim to capture the differential between bond spreads (within the same bond curve or sector) generated by temporarily imbalances and profit once the factors that cause this mis-pricing dissipate.

Ratios		Source: Internal data
Sharpe (annualized)	2.58	_
Std. Dev. (of annualized rtn)	0.40	-

Fund Inform	ation		Source: Internal data
ISIN	IE00BKPKGX98	Performance Fee	20%
Bloomberg Code	RHRVUCA ID	Redemption	Daily
Inception Date	1 March 2021	Min. Subscription	100K EUR
Fund AUM	139MM EUR	Fund Manager	Andrea Seminara
Management Fee	1%		

37	·	m-1-	Mam.	7		May Jun Jul Aug Sep Oct	T 1	7	Com	0-+	M	Doo	Year
Year	Jan	Feb	Mar	Apr	may		OGE	Nov	Dec	Tot.			
2021			0.49%	0.06%	0.09%	0.12%	-0.15%	-0.02%	-0.03%	0.00%	-0.01%	-0.17%	0.32%
2022	0.00%	-0.31%	-0.05%	0.07%	0.03%	0.15%	0.40%	0.43%	0.22%	0.13%	0.14%	0.44%	1.76%
2023	-0.51%	0.00%	0.68%	0.07%	-0.02%	0.19%	-0.27%	0.64%	0.51%	0.55%	-0.44%		1.38%





## DISCLAIMER

The domicile of the Fund is Ireland. The Representative of the Fund in Switzerland is OpenFunds Investment Services AG, with its registered office at Seefeldstrasse 35, CH-8008 Zurich, Tel +41 44 500 31 08, www.open-funds.ch. Società Bancaria Ticinese SA, Piazza Collegiata 3, 6501 Bellinzona, Tel. +41 91 821 51 21, Fax. +41 91 825 66 18, www.bancaria.ch. The distribution of Shares of the Fund in Switzerland must be made exclusively to Qualified Investors. The place of performance and jurisdiction for the Shares of the Fund distributed in Switzerland is at the registered office of the Representative. Publications to Swiss investors in respect of the Shares of the Fund are effected on the electronic platform www.fundinfo.com.



investor services: email:

website:

+44 (0)20 3940 5626 info@redhedge.com www.redhedge.com

# **Redhedge UCITS ICAV** Relative Value UCITS Fund Class Z EUR

Weekly Newsletter - Week ending November 14th, 2023 For professional investors only. Not directed at retail investors

Derformance

YTD

Inception

**Annualized** 

Rtrn Since Inc.

Periorillance		S
NAV	102.34	1 Month
Week	-0.25%	Return (rolling)  1 Year
Current	-0.46%	Return (rolling)
Month	-0.40%	Max Drawdowi

1.04%

2.34%

0.85%

Source	ce: Internal data
1 Month Return (rolling)	-0.03%
1 Year Return (rolling)	1.63%
Max Drawdown (Daily)	-0.31%
Positive Mths Since Incept.	19
Negative Mths Since Incept	14

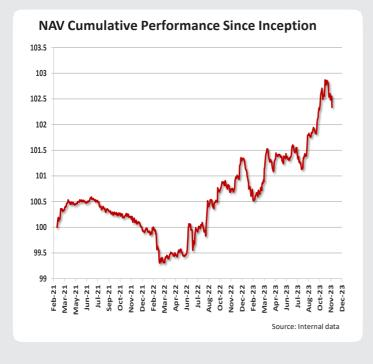
## **Fund overview**

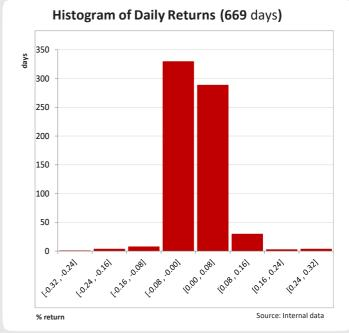
The fund's strategy is founded on the fact that, in credit markets, short term price volatility can temporarily lead to relative mispricing of bonds. Our model enables us to incorporate long term dislocations into a traditional yield curve approach. These structural factors are a persistent characteristic of a bond that can throw-off a more naive RV strategy. The distinction between short-term and long-lasting price influences is critical for a successful RV strategy. Our sector specialists identify the reasoning behind price mis-allignements and search for those likely to correct in the short/medium term. Using a long/short approach, we aim to capture the differential between bond spreads (within the same bond curve or sector) generated by temporarily imbalances and profit once the factors that cause this mis-pricing dissipate.

Ratios		Source: Internal data
Sharpe (annualized)	1.78	_
Std. Dev. (of annualized rtn)	0.47	_

ation		Source: Internal data
IE00BKPKGY06	Performance Fee	20%
RHRVUCZ ID	Redemption	Daily
1 March 2021	Min. Subscription	10K EUR
139MM EUR	Fund Manager	Andrea Seminara
1.5%		
	IE00BKPKGY06 RHRVUCZ ID 1 March 2021 139MM EUR	IEOOBKPKGY06 Performance Fee  RHRVUCZ ID Redemption  1 March 2021 Min. Subscription  139MM EUR Fund Manager

Year	Jan	Feb	Mar	Apr	May	Jun	Jul	Aug	Sep	Oct	Nov	Dec	Year Tot.
2021			0.46%	0.03%	0.06%	0.08%	-0.19%	-0.05%	-0.07%	0.04%	-0.06%	-0.25%	-0.099
2022	-0.03%	-0.35%	-0.09%	0.03%	-0.02%	0.11%	0.42%	0.43%	0.19%	0.10%	0.10%	0.43%	1.43%
2023	-0.55%	-0.04%	0.66%	0.04%	-0.06%	0.16%	-0.34%	0.64%	0.48%	0.51%	-0.46%		1.04%





## DISCLAIMER

The domicile of the Fund is Ireland. The Representative of the Fund in Switzerland is OpenFunds Investment Services AG, with its registered office at Seefeldstrasse 35, CH-8008 Zurich, Tel +41 44 500 31 08, www.open-funds.ch. Società Bancaria Ticinese SA, Piazza Collegiata 3, 6501 Bellinzona, Tel. +41 91 821 51 21, Fax. +41 91 825 66 18, www.bancaria.ch. The distribution of Shares of the Fund in Switzerland must be made exclusively to Qualified Investors. The place of performance and jurisdiction for the Shares of the Fund distributed in Switzerland is at the registered office of the Representative. Publications to Swiss investors in respect of the Shares of the Fund are effected on the electronic platform www.fundinfo.com.



investor services: email:

website:

+44 (0)20 3940 5626 info@redhedge.com www.redhedge.com