# Redhedge UCITS ICAV Relative Value UCITS Fund Class A EUR

Weekly newsletter - Week ending April 2nd, 2024

For professional investors only. Not directed at retail investors

Performance		Source:	Internaldat
NAV	103.91	Annualized Rtrn Since Incept.	1.25%
Week Return	0.01%	Max Drawdown (Weeklγ)	-0.30%
Current Month Return	0.03%	Positive Months Since Incept.	25
YTD Return	0.62%	Negative Months Since Incept.	13
1-Year Rolling Return	1.68%		
Rtrn Since Incept.	3.91%		

#### **Fund overview**

The Redhedge Relative Value UCITS Fund focuses on core liquid European Investment Grade Credit employing a market neutral, relative value investment strategy. This strategy aims to optimise risk-adjusted returns while minimising returns volatility and potential drawdowns by using a long-short approach, hedged against downside risk. The investment process consists of idea generation and relative value credit selection and is driven by a combination of both quantitative and fundamental credit analysis. This repeatable and scalable process is focused on identifying the most attractive relative value credit opportunities, centre to our core investment philosophy to maintain consistency and discipline regardless of market direction, volatility, or conditions.

Ratios	Source:Internaldata
Sharpe Ratio (Since Inception)	1.68
Std.Dev. of Annualized Rtrn (Since Inception)	0.74

Fund Inform	ation	Source: Internaldata					
ISIN I	E00BKPKGX98	Management Fee	1.00%				
Bloomberg Cod	e RHRVUCA ID	Performance Fee 20.00					
Inception Date	26 Mar 2021	Redemption	Daily				
Fund AUM	139mm EUR	Min. Subscription	100K EUR				
Fund Manager	Andrea Seminara						

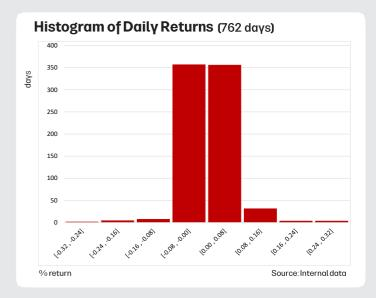
## Monthly Returns Since Inception

Year	Jan	Feb	Mar	Apr	Μαγ	Jun	Jul	Aug	Sep	Oct	Nov	Dec	Year Tot.
2021			0.45%	0.06%	0.09%	0.12%	-0.15%	-0.04%	-0.03%	0.00%	-0.01%	-0.17%	0.32%
2022	0.00%	-0.31%	-0.07%	0.07%	0.03%	0.15%	0.46%	0.42%	0.29%	0.13%	0.14%	0.44%	1.76%
2023	-0.55%	0.00%	0.68%	0.07%	-0.02%	0.19%	-0.27%	0.64%	0.51%	0.55%	-0.56%	-0.05%	1.17%
2024	0.16%	0.19%	0.23%	0.03%									0.62%

Source: Internal data

# NAV Price Performance Since Inception





### DISCLAIMER

For Swiss invest

The domicile of the Fund is Ireland. The Representative of the Fund in Switzerland is OpenFunds Investment Services AG, with its registered office at Seefeldstrasse 35, CH-8008 Zurich, Tel +41 44 500 31 08, www.open-funds.ch. Società Bonaroir Ticinese SA, Piazza Collegiata 3, 6501 Bellinzona, Tel +419 1825 151, Fax. +419 1825 61, www.bancaria.ch. The distribution of Shares of the Fund in Switzerland must be made exclusively to Qualified Investors. The place of performance and jurisdiction for the Shares of the Fund distributed in Switzerland is at the registered office of the Representative. Publications to Swiss investors in respect of the Shares of the Fund are effected on the electronic platform www.fundinfo.com.



# Redhedge UCITS ICAV Relative Value UCITS Fund Class Z EUR

Weekly newsletter - Week ending April 2nd, 2024

For professional investors only. Not directed at retail investors

Performance		Source:	Internaldato
NAV	102.65	Annualized Rtrn Since Incept.	0.85%
Week Return	0.01%	Max Drawdown (Weeklγ)	-0.31%
Current Month Return	0.03%	Positive Months Since Incept.	22
YTD Return	0.52%	Negative Months Since Incept.	16
1-Year Rolling Return	1.27%		
Rtrn Since Incept.	2.65%		

#### **Fund overview**

The Redhedge Relative Value UCITS Fund focuses on core liquid European Investment Grade Credit employing a market neutral, relative value investment strategy. This strategy aims to optimise risk-adjusted returns while minimising returns volatility and potential drawdowns by using a long-short approach, hedged against downside risk. The investment process consists of idea generation and relative value credit selection and is driven by a combination of both quantitative and fundamental credit analysis. This repeatable and scalable process is focused on identifying the most attractive relative value credit opportunities, centre to our core investment philosophy to maintain consistency and discipline regardless of market direction, volatility, or conditions.

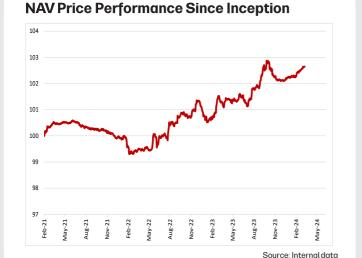
Ratios	Source: Internaldata		
Sharpe Ratio (Since Inception)	1.10		
Std.Dev. of Annualized Rtrn (Since Inception)	0.77		

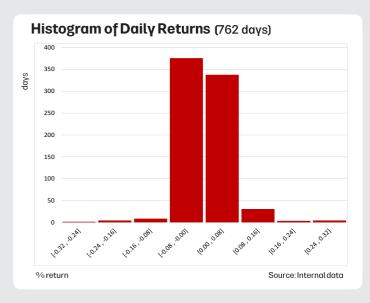
Fund Inform	ation	Source:Internaldata				
ISIN	E00BKPKGY06	Management Fee	1.50%			
Bloomberg Cod	e RHRVUCZ ID	Performance Fee	20.00%			
Inception Date	26 Mar 2021	Redemption	Daily			
Fund AUM	139mm EUR	Min. Subscription	10K EUR			
Fund Manager	Andrea Seminara					

## Monthly Returns Since Inception

Year	Jan	Feb	Mar	Apr	Μαγ	Jun	Jul	Aug	Sep	Oct	Nov	Dec	Year Tot.
2021			0.41%	0.03%	0.06%	0.08%	-0.19%	-0.07%	-0.06%	-0.04%	-0.06%	-0.23%	-0.07%
2022	-0.04%	-0.35%	-0.11%	0.03%	-0.02%	0.11%	0.49%	0.42%	0.26%	0.10%	0.10%	0.41%	1.41%
2023	-0.60%	-0.04%	0.66%	0.04%	-0.06%	0.16%	-0.34%	0.64%	0.48%	0.51%	-0.59%	-0.08%	0.77%
2024	0.13%	0.16%	0.20%	0.03%									0.52%

Source: Internal data





### DISCLAIMER

For Swiss invest

The domicile of the Fund is Ireland. The Representative of the Fund in Switzerland is OpenFunds Investment Services AG, with its registered office at Seefeldstrasse 35, CH-8008 Zurich, Tel +41 44 500 31 08, www.open-funds.ch. Società Bonaroir Ticinese SA, Piazza Collegiata 3, 6501 Bellinzona, Tel +419 1825 151, Fax. +419 1825 61, www.bancaria.ch. The distribution of Shares of the Fund in Switzerland must be made exclusively to Qualified Investors. The place of performance and jurisdiction for the Shares of the Fund distributed in Switzerland is at the registered office of the Representative. Publications to Swiss investors in respect of the Shares of the Fund are effected on the electronic platform www.fundinfo.com.



## Monthly Comment - Month ending March 28th, 2024

From a birds-eye perspective, March looked like an uneventful month for credit, where rates bull-flattened, credit spreads traded in a tight range and issuance was well absorbed. However, we also saw an uptick in dispersion within both IG and HY, as large issuers came under pressure in HY while we saw mixed news flow in IG. In HY, the biggest focus was on Altice, with bonds down 25-40pts across the capital structure after proposed bond haircuts by management. While Altice is an idiosyncratic situation, it is symptomatic of a broader trend: the inability of issuers with very large debt-stacks to withstand continued elevated interest rates, particularly in the HY market. This is why a large portion of our portfolio is allocated to decompression trades. The Itraxx EUR Main IG Index ended the month 4-5bps tighter, while Itraxx XOVER HY Index widened by 3bps reflecting decompression between IG and HY. IG Cash outperformed synthetics again this month, closing 13bps tighter on the month but HY underperformed, with the HY ETF wider by 35bps this month.

In IG, the focus was on British American Tobacco (BATSLN), which tightened significantly after being upgraded by Fitch. As a result, their Hybrids are now fully IG, and the NC29C's traded up 2pts on the back of the upgrade. We had anticipated that credit metrics would improve sufficiently to warrant an upgrade, and as a result, were well positioned for the move. On the short-side, we started to be underweight EDF senior  $\Theta$  hybrid bonds. Their announced plans to start the production of materials used in nuclear bombs, is at odds with many investors' ESG criteria and we expect will lead to exposure reduction in the name. We think that EDF's bonds are trading at the tight end of the range and outperformed so far this year which makes the risk-reward more skewed to the downside.

While our long-short relative value trades worked well, some decompression that we have put on since the start of the year contributed to a small drag in P&L. However, we continue to like decompression as we think that the market scenario is starting to become more favourable as compression has started to reach a bound (i.e. little room to continue to compress). As we saw with HY and IG decompressing this month, some of the trades have started to work, for example in subordinated vs senior decompression. We are confident that we have a portfolio with lots of optionality and good risk/reward in this tight credit spread environment.

Redhedge Investment Team

### **DISCLAIMER**

This information is being communicated by Redhedge AM LLP, which is authorised and regulated by the Financial Conduct Authority. This material is for information only and does not constitute an offer or recommendation to buy or sell any investment, or subscribe to any investment management or advisory service. It is only directed and may only be distributed to persons who are Professional Clients or Eligible Counterparties and is not, under any circumstances, intended for distribution to the general public.

With investment, your capital is at risk and the value of an investment and the income from it can go up as well as down, it may be affected by exchange rate variations and you may not get back the amount invested. Past performance is not necessarily a guide to future performance and where past performance is quoted gross then investment management charges as well as transaction charges should be taken into consideration, as these will affect your returns. Any tax allowances or thresholds mentioned are based on personal circumstances and current legislation, which is subject to change.

We do not represent that this information, including any third party information, is accurate or complete and it should not be relied upon as such. Opinions expressed herein reflect the opinion of Redhedge AM LLP and are subject to change without notice. No part of this document may be reproduced in any manner without the written permission of Redhedge AM LLP, however recipients may pass on this document but only to others falling within this category. This information should be read in conjunction with the relevant fund documentation which may include the fund's prospectus, simplified prospectus or supplement documentation and if you are unsure if any of the products and portfolios featured are the right choice for you, please seek independent financial advice provided by regulated third parties.

#### For Swiss investors:

The domicile of the Fund is Ireland. The Representative of the Fund in Switzerland is OpenFunds Investment Services AG, with its registered office at Seefeldstrasse 35, CH-8008 Zurich, Tel +4144 500 3108, www.open-funds.ch. Società Bancaria

Ticinese SA, Piazza Collegiata 3, 6501 Bellinzona, Tel. +41 91 821 51 21, Fax. + 41 91 825 66 18, www.bancaria.ch. The distribution of Shares of the Fund in Switzerland must be made exclusively to Qualified Investors. The place of performance and jurisdiction for the Shares of the Fund distributed in Switzerland is at the registered office of the Representative. Publications to Swiss investors in respect of the Shares of the Fund are effected on the electronic platform www.fundinfo.com.

